


We take nature as an example: Just like a complete cowhide, Toro combines the flawless, coarse grain pattern with an unmistakably voluminous feel. In addition, we have taken the dip dyed leather as an example. The surface layer, the middle layer and the base material of our artificial leather are all dip dyed.






PANTONE <sup>®</sup> 17-0000	







www.eurotex2000.com



### Article specification:

Roll length:	~25 m
Usable width:	140 cm +   - 2 cm
Thickness:	1.2 mm +   - 2 %

### Composition:



Surface EU 1007|2011:

Base EU 1007|2011:

Product profile for upholstery farbics in living areas | according to DIN EN 15618:2012-08



In the course of use patina, shine spots and | or brightening may occur. Cover fabrics with light colors show dirt and denim abrasion faster and more clearly than dark colors. Foreign colors, e.g. caused by cushions with insufficient color fastness, cannot be avoided. The surface tends to be sensitive to scratches. A slight loss of color when exposed to UV radiation is unavoidable, especially with light colors. In the case of light colors, color migration may occur in combination with dark or intensive color tones. Slight color and structure deviations between the production batches cannot be ruled out.

Width:	140 cm +   - 2 cm
Weight m DIN EN 12127:	800 g +   - 5 %
Weight m <sup>2</sup> DIN EN 12127:	570 g +   - 5 %

100% polyurethane

100% polyester

	cat	egory
	≤1.000.000 >700	A A
od B S-2	700 N 600 N	A A
	60 N 44 N	A B
	2.0 mm 2.0 mm	A A
	5 5	A A
	5 5	A A
5-98%rF)	>5 >5	A A
)		passed
) (100.000 cyc	cles)	passed
A02:	min. grade 4	passed
	∆≤0,5	passed

# **CLEANING INSTRUCTIONS**

Daily care and at-home cleaners can keep your fabric looking beautiful for years. In the case of a spill, stain, or general wear and tear, follow our tips on how to clean a fabric.

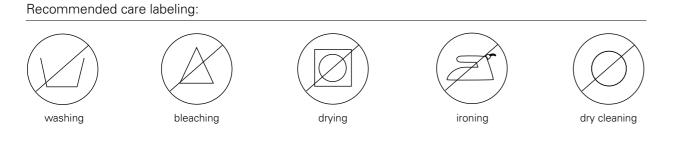


For cleaning you need distilled water and a ph neutral shampoo.

You need a white, clean and soft cotton cloth. Use this to remove the stain in circular motions and allow the area to dry.



Cleaning only with the vacuum cleaner nozzle.



# Instructions for use and care:

Please take note of the instructions for use and care at www.eurotex2000.com/Care instructions. We assume no warranty for damage caused by improper use, cleaning, care, subsequent impregnation and pets.

# Cleaning instruction:

Important information and useful tips for optimum cleaning and care of your upholstery fabric can be found at www.2-clean.de. Further cleaning will have to be done by professionals who specialize in how to clean with this description.

### Proved by:



since 2011









ΟΕΚΟ **TEX**<sup>®</sup> www.oeko-tex.com





20.0.29847 Hohenstein HTTI

