

An almost ultrasensitive leather experience with all that it entails. Mars appeals by its authentic grain structure and irregular thicknesses in the microfibre fabric. Even the dry touch is reminiscent of real leather. Thoroughly raw and down-to-earth in appearance.












www.eurotex2000.com



Article specification:

Roll length:	~30 m
Usable width:	142 cm + - 2 cm
Thickness:	1.1 mm + - 2 %

Composition:

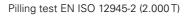
Surface EU 1007|2011:

Base EU 1007|2011:

Product profile for upholstery fabrics in living areas | according to DIN EN 14465:2006



Abrasion test (cycles) EN ISO 12947-1,2





·....

Tensile strength EN ISO 13934-1 warp:



weft:



Resistance seam slippage EN ISO 13936-2 warp: weft:



Fastness to rubbing dry EN ISO 105-X12 bright colors dark colors



Fastness to rubbing wet EN ISO 105-X12 bright colors: dark colors:



Fastness to light EN ISO 105-B02-2 bright colors: dark colors:





Permissible color tolarance DIN EN 20105-A02

Typical product characteristics:

Slight color and structure deviations between the production batches are unavoidable. Patina and shine spots created during use are characteristic of microfiber fabrics. In regularly used areas, lightening and pile loss may occur. Pile layer changes | seat mirrors and slight oscillation are unavoidable. Pilling is unavoidable and can also be caused by the adhesion of foreign fibers. A certain degree of fading of the colors due to the incidence of light lies in the nature of a fabric. Light colors show dirt and denim abrasion faster and more clearly than dark colors. Light colors can cause color migration in combination with dark or intensive color tones. Dark and intensive colors tend to rub off.

Width:	142 cm + - 2 cm
Weight m DIN EN 12127:	710 g + - 5 %
Weight m ² DIN EN 12127:	500 g + - 5 %

100% polyester

70% leather fibers, 30% polyester

>5.000 (loss of pile)	category 30.000 (Martindale)
4	В
870 N	A
400 N	B
65 N	A
40 N	A
2.0 mm	A
2.0 mm	A
4-5	B
4-5	B
min. grade 4	passed

CLEANING INSTRUCTIONS

Daily care and at-home cleaners can keep your fabric looking beautiful for years. In the case of a spill, stain, or general wear and tear, follow our tips on how to clean a fabric.



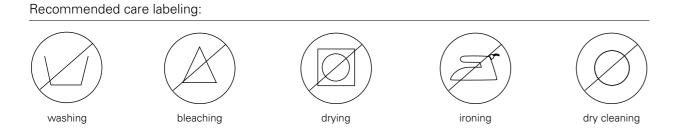
For cleaning you need distilled water and a ph neutral shampoo.



You need a white, clean and soft cotton cloth. Use this to remove the stain in circular motions and allow the area to dry.



Cleaning only with the vacuum cleaner nozzle.



Instructions for use and care:

Please take note of the instructions for use and care at www.eurotex2000.com/Care instructions. We assume no warranty for damage caused by improper use, cleaning, care, subsequent impregnation and pets.

Cleaning instruction:

Important information and useful tips for optimum cleaning and care of your upholstery fabric can be found at www.2-clean.de. Further cleaning will have to be done by professionals who specialize in how to clean with this description.

Proved by:



since 2011











